Overview



Used in thousands of GPS tags around the world CatLog became the standard GPS data recorder for wildlife bio-tagging. The device will record the position in an adjustable time interval. The movement profile can later be displayed on a map or exported to use with other software.

Generation 2 of the CatLog has been specifically optimized for scientific use while still maintaining an excellent performance to cost balance.

Its low power consumption combined with small dimensions, low weight and high accuracy makes it an ideal device for domestic and wildlife animal observation.

Optimized for scientific use, CatLog offers the following features:

- Magnetic switch to activate and deactivate it
- Choice of different enclosures to withstand seawater and tough conditions
- Optimized weight and operation time by scalable battery size
- Lots of configuration options to get the best results for your project needs.
- Retrieval option
- Advanced scheduler (dual time table)
- Ready for alternative energy supply (self containing system)

The recorded data is stored in an open text format that can be used by most 3rd party programs.

However, CatLog has also its own visualization software. This allows the user to analyze the recorded data as well as to apply multi-level filters or export only certain portions of the whole data set. It also allows visualizing position accuracy estimates which is one specific feature of the Gen2 CatLog.

Contact details: Web: www.perthold.de Mail: engineering (a) perthold.de Phone: +1-469-726-9889



Functional Features

The CatLog GPS logger offers a large number of features to get a maximum of field operation time and handling convenience:

Logistics	 Each device can be named by the user – no more confusion with lost markings Simplified setup - copy one configuration to all your devices. Automatic batch processing to work through a high number of devices in short time
Handling	 Option to prevent device from getting manually turned off improves reliability in the field. Automatic start at defined date – the device will be in energy conserving deep sleep mode until a certain date.
Energy supply	 Works with different battery chemistries with adjustable shutdown thresholds. Advanced power management allows operating from renewable energy sources. The device will automatically resume operation once batteries are recharged.
Logging	 Asynchronous (standard) or synchronous logging mode. Synchronous logging is required if positions of multiple devices need to be considered at the same time. Logging of additional data (temperature, time to position fix [TTF], PDOP, velocity)
Operation	 Advanced scheduler function that defines operation in hourly or daily patterns. It also enables the use of different recording intervals, e.g. have an energy conserving recording during the night and a higher recording interval during daytime. Adjustable timeout in case of unfavorable reception conditions will help preserve energy. Handy for animals that are under water or underground for certain times. Backup logging event is possible in such cases to not miss a position. Or the device can be turned off for a certain period after detecting problematic reception conditions. Options to balance accuracy versus energy consumption. Speed triggered logging interval. Switches to a fast interval when an adjustable speed threshold is exceeded.
Recovery	• Recovery feature after defined date – allows easy retrieval in a colony or in a known migration area. This function can also trigger a separation unit.

Enclosures

Our GPS solution is very modular. There is a selection of different enclosures to fit the project needs. The table below will give you an overview of enclosures and their typical characteristics.

Enclosure	Water resistant	Dive proof	Weight	Size	Mechanical rigid	Battery capacity	Costs	Best use	Example picture
ThermoSeal	Yes	Yes <50m	L	S	L	Low <1Ah	L	Birds	
Epoxy potted	Yes	Yes <500m	Μ	S	н	Low <1Ah	Н	Birds, Turtle	
Drybox	Yes	Yes <10m	Н	L	Н	High 3-12Ah	Н	Cattle, Horse	
Tube	Yes	Yes <10m	Н	L	н	High 3-9Ah	М	Cattle, Sheep, Hogs	
Boxed	Yes	No	М	М	Н	Low <2Ah	М	Dogs, cats	

L = Low, M=Medium, H=High

Specification

Device weight and dimensions	Electronics without battery and enclosure									
uimensions	Antenna Type		Weight		Size					
	Patch antenna		6g		27 x 20 x 8 m	ım				
	Chip antenna		2.1g		30 x 21 x 4mi					
	Wire antenn		2.3g			m, 90mm wire				
			2.09							
Battery	Rechargeable Lithium Polymer									
	Capacity	Opera	ation**	Di	mension*	Weight				
	<160mAh	tbd		tbo	k					
	160mAh	30h		30	x 20 x 4mm	+4g				
	380mAh	80h		35	x 25 x 5mm	+7.3g				
	450mAh	100h		50	x 25 x 5mm	+9.8g				
	750mAh	160h		40	x 30 x 7mm	+16g				
	3000mAh	650h		n/a		+50g				
	* for reference o ** based on 30s				on available cells					
Enclosure					, ···					
Enclosure	Туре	Weight***		**						
	ThermoSea	+2 g (Patch)		ch)						
	(Sealed shrink	+1.3	+1.3 g (Chip)							
	Epoxy resin Drybox		+11	g (38	0mAh)					
			+14	+14g (750mAh)						
			+190g							
	Tube		+55g							
	*** may vary wit									
Operation temperature	-20 to +60 de	arees (<u>alsius (</u>	hase	d on Lithium P	Polymer chemistry				
Dive depth	-20 to +60 degrees Celsius (based on Lithium Polymer chemistry See enclosure matrix. Note: no GPS position under water									
Activation	Magnetic switch, automatic start timer, mechanical switch									
	(optional)									
Status visualization	2 LED lights (can be turned off for concealed operation)									
GPS chipset	MediaTek 33 (66 Channel, -165dbm)									
Satellite System	GPS, GLONASS (with chip antenna)									
Position accuracy	5-10m		I		,					
Position logging interval		s – 24h.	Weeklv	sch	eduling mode a	available. 2				
	Adjustable 5s – 24h. Weekly scheduling mode available. 2 different logging intervals									
Recorded data	Time, position, altitude, HDOP, PDOP, temperature, TTFF, speed									
Storage capacity	Up to 400.000 positions									
	(110.000 pos	•		<u>d</u> wa	re version 5)					
Interface	Serial Micro USB									
Operating system	Windows, Mac OS (using Windows VM)									
Export data format	CSV (Excel),		ovt							

Internal parameters

Supply voltage	3.0 – 4.1V
Max. current draw	40mA
Charge current	Adjustable by hardware
Shutdown voltage	Adjustable by software

	Firmware version									
Feature	<1.2	<2.3	2.3	2.4	2.5	3.0	3.1	Tbd	Tbd	Tbd
Scheduler with 2 different	-	\checkmark	\checkmark	\checkmark	\checkmark	\checkmark	\checkmark			
interval settings										
Delayed start, recovery mode	-	\checkmark	\checkmark	\checkmark	\checkmark	\checkmark	\checkmark			
after certain date										
Adjustable battery thresholds	-	-	\checkmark	\checkmark	\checkmark	\checkmark	\checkmark			
(shutdown, restart)										
Blackout option if no position		-	-	\checkmark	\checkmark	\checkmark	\checkmark			
could be acquired										
Logging of additional data	-	-	-	\checkmark	\checkmark	\checkmark	\checkmark			
(temperature, time to position										
fix [TTF])										
Data logging enabled even if	-	-	-	\checkmark	\checkmark	\checkmark	\checkmark			
no position available										
Charge while in operation	-	-	-	-	\checkmark	\checkmark	\checkmark			
Speed triggered interval	-	-	-	-	-	\checkmark	\checkmark			
Realtime Position	-	-	-	-	-	-	\checkmark			
Synchronization										

Firmware Version and Supported Features

We offer the service to update your devices to the latest firmware version (as far as hardware version permits)

Recorded Positions vs. Battery Capacity

tbd.

Recorded Positions vs. Interval Rate

tbd.

Control Center Software

Have full control of your devices! CatLog Control Center runs on both Windows and Mac OS platforms (using Windows VM).

Load and save settings, optimized workflow if you have to deal with high number of devices. Sophisticated and Industry first battery simulator allows you to find the optimal settings for your project needs.

🚾 CatLog GPS Control		×	1
Connect	COM 4 Refresh	Hardware Version n/a Software Version n/a Serial Nr. n/a	
Read Data	Device Name CatLog	Scheduler Settings	
Erase Data	Capture Interval 0 h 2 m 30 s	UTC Su Mo Tu We Th Fr Sa All 00 <u>A</u> <u>A</u> <u>A</u> <u>A</u> <u>A</u> <u>A</u> <u>A</u> <u>A</u> <u>A</u> 01 <u>A</u> <u>A</u> <u>A</u> <u>A</u> <u>A</u> <u>A</u> <u>A</u> <u>A</u>	
Read Settings	GPS Timeout 300 seconds Number of positions before log 0	02 A A A A A A A 03 A A A A A A A	
Write Settings	When no position available:	05 8 8 8 8 8 8 8 8	
Settings to File	2nd chance after 0 seconds delay	07 8 8 8 8 8 8 8 8	
Settings from File	Disable GPS for 0 seconds	08 B	
Setup Battery Simulator	 Log also if no position Log additional: C Temp C TTFF C Speed PDDP No Turning DFF once enabled LED lights disabled Circular Logging 3D Lock required Enable Scheduler Synchronous Mode Speed higgered interval if speed > 20 knots then use interval 3 sec Delayed start from date: 12 h 1 d 1 m 16 y Stop recording after: 12 h 30 d 5 m 16 y Recovery from date: 12 h 30 d 6 m 16 y 	13 .	bacity (nominal) 450 mAh Lithium Polymer Perfect (open sky all time) Good (few obstructions) Ok (massive obstructions, dropouts expected) Poor (only occasional sat signals) Custom TTF: 10 seconds berature
	Recovery Action interval	Advan C Simu Cay Tim	Always above freezing temperature Discassional below freezing Always below freezing temperature lation Show realtime (slow) pacity remaining: 22 mAh e: 10 days, 7 hours, 45 minutes binue 230


Close

TTF: 10s

Start

ThermoSeal Enclosure

One key feature of the CatLog-S is the ThermoSeal enclosure that offers the best environmental protection for the least weight. It is a special heat shrink tubing with outstanding characteristics.



ThermoSeal[™] Features:

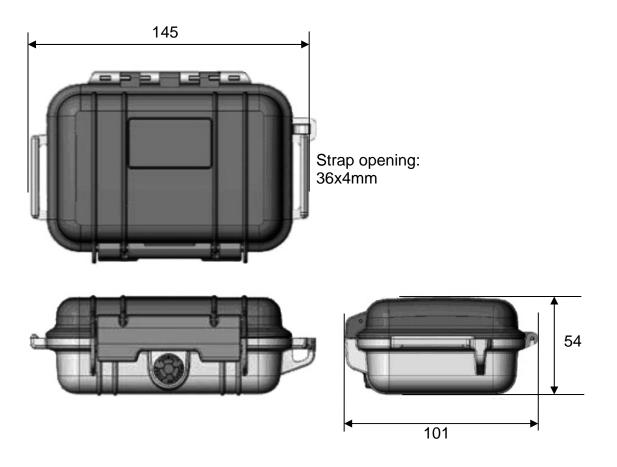
- Provides reliable water tightness and is absolutely corrosion and pressure resistant.
- Reusable seal, just heat it up to open it and seal it again with heat !
- Sufficient wall thickness to mechanically protect the device
- Sticks to tape for universal deployment
- Allows to create special attachment fixtures
- Cheap, clean, economic, simple !

Seal temperature range: 160-200 degrees Celsius (320 – 390 Fahrenheit)

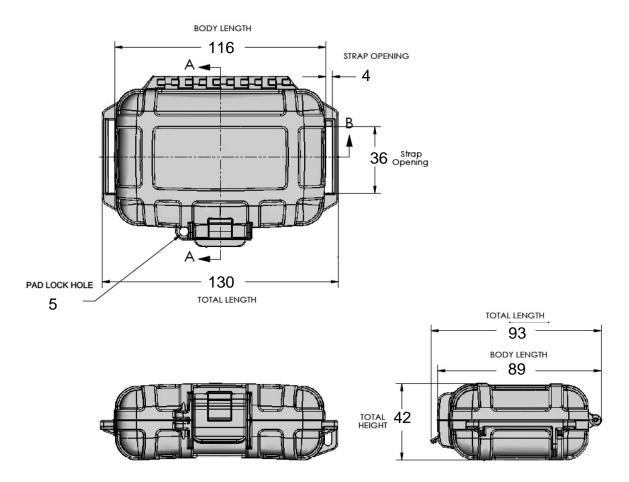


Process description is part of the CatLog-S User Manual.

Drybox Enclosure Type 1010 Drawings



Drybox Enclosure Type 1000 Drawings



© 2011-2017 Perthold Engineering LLC

Email: <u>info@mr-lee.com</u> Web: www.mr-lee.com

Not to be reproduced in whole or part for any purpose without written permission of Perthold Engineering.

Information provided is believed to be accurate and reliable. These materials are provided by Perthold Engineering as a service to its customers and may be used for informational purposes only. Perthold Engineering assumes no responsibility for errors or omissions in these materials, nor for its use. Perthold Engineering reserves the right to change specification at any time without notice.

These materials are provides "as is" without warranty of any kind, either expressed or implied, relating to sale and/or use Perthold Engineering products including liability or warranties relating to fitness for a particular purpose, consequential or incidental damages, merchantability, or infringement of any patent, copyright or other intellectual property right.

Perthold Engineering further does not warrant the accuracy or completeness of the information, text, graphics or other items contained within these materials. Perthold Engineering shall not be liable for any special, indirect, incidental, or consequential damages, including without limitation, lost revenues or lost profits, which may result from the use of these materials.

Perthold Engineering products are not intended for use in medical, life-support devices, or applications involving potential risk of death, personal injury, or severe property damage in case of failure of the product.